## **US Macro Outlook**

Optimism for a year-end acceleration, but challenges remain

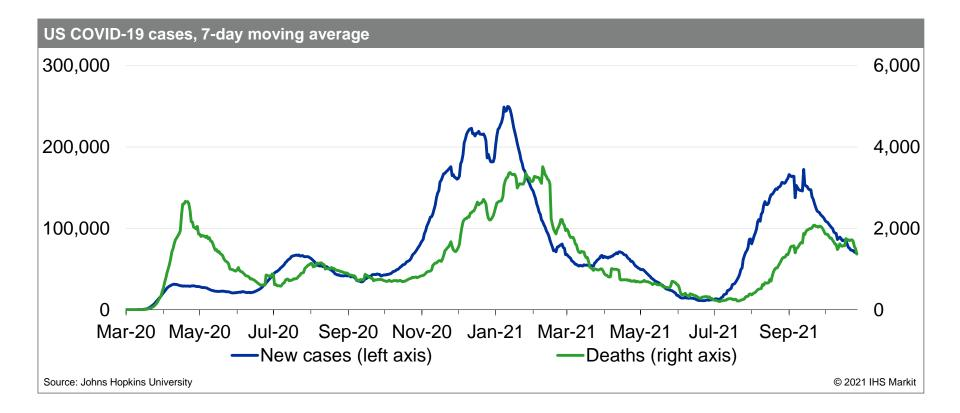
State of Rhode Island

October 28, 2021

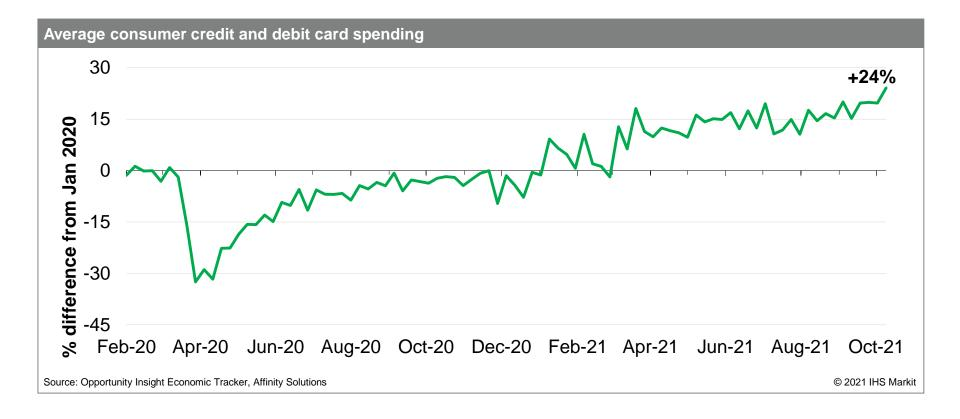
James Bohnaker Director – US Macro & Consumer Economics james.bohnaker@ihsmarkit.com



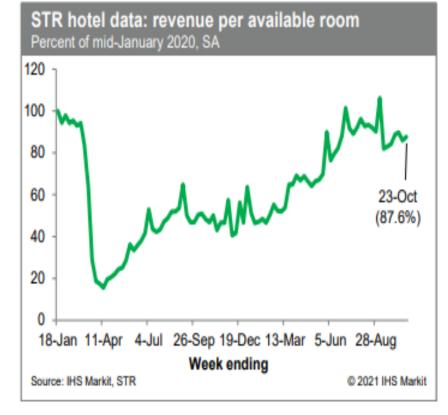
## Worst of the Delta wave is behind us

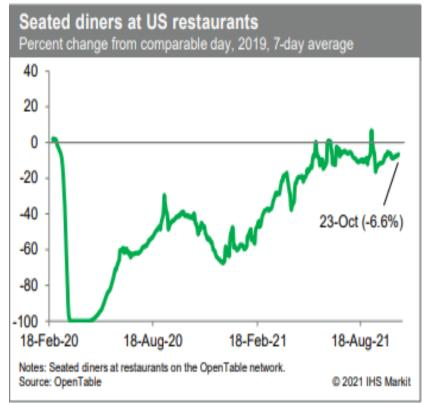


## Spending likely ramped back up in October

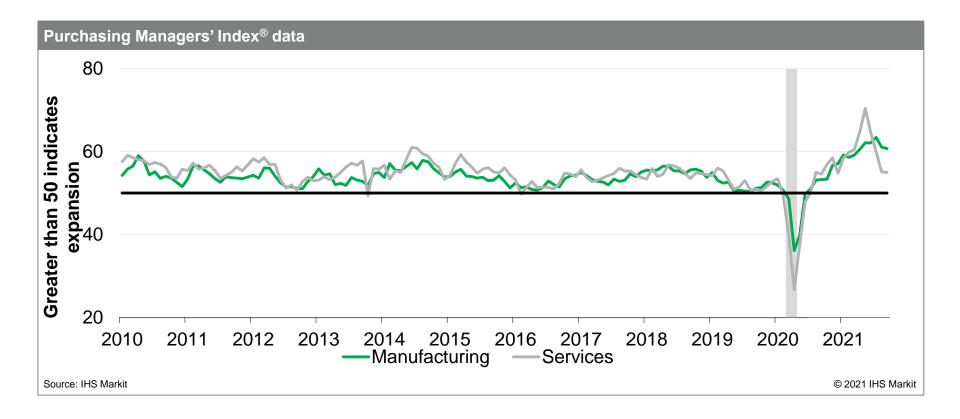


## Lingering caution around travel and entertainment





## **Businesses indicate a strong, but slowing expansion**



#### Confidential. © 2020 IHS Markit<sup>™</sup>. All Rights Reserved.

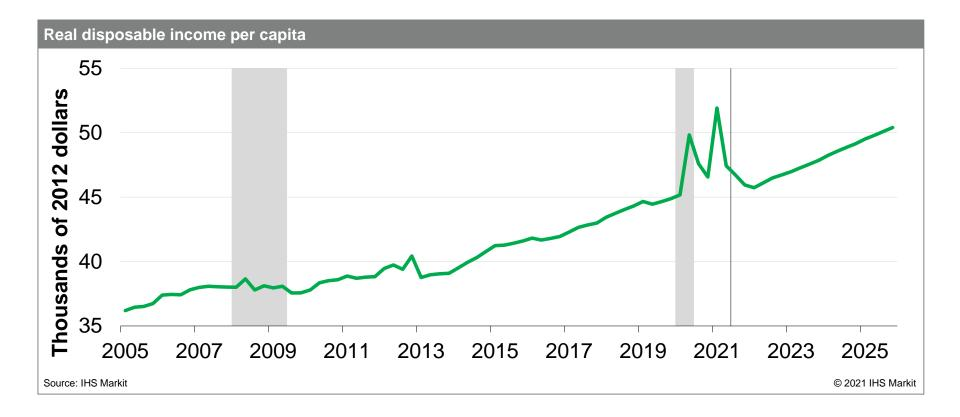
### **Recent developments in the October forecast**

- We estimated GDP growth of 1.4% at an annual rate in the third quarter, revised down from 3.4%.
- Actual Q3 GDP growth, released 28 October, came in at 2.0%, compared to 1.4% in the October baseline.
- Although better than expected, this was a material slowdown from 6.7% in Q2 and reflected weakness in trade and inventories (supply chain), consumer spending (COVID-19) and gov't spending (less stimulus).
- Our forecast of real GDP growth for 2021 is revised down for the fourth consecutive month, from 5.7% to 5.4%. Growth in 2022 is projected to be 4.3%.
- Our forecast of inflation through 2022 is revised up with the core PCE price index rising 2.5% over the four quarters of 2022, up from 2.1% last month.
- Given this upwardly revision in our inflation forecast, we've advanced the "lift-off" of the federal funds rate from September to March of 2023.

### **Policy assumptions in the October forecast**

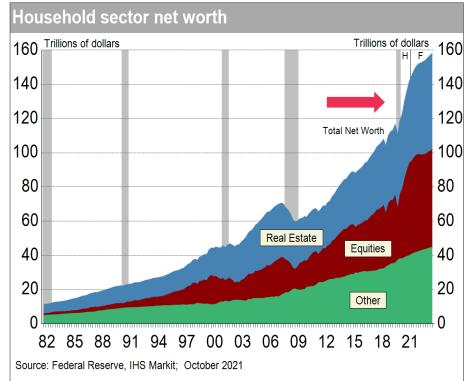
- The forecast reflects all pandemic relief measures of 2020 and the \$1.9 trillion American Recovery Plan (ARP) enacted in March. The support to incomes, which averaged \$2.7 trillion (annual rate) over the first half of 2021, will drop sharply to less than \$0.5 trillion by the fourth quarter of the year, and even less in 2022.
- The forecast also includes the Infrastructure Investment and Jobs Act (IIJA), which we expect to be enacted this fall; it does not yet include the "Build Back Better" reconciliation bill, the size, scope, and timing of which remain uncertain.
- The Fed continues its Large Scale Asset Purchases through October at the recent pace before "tapering" them to zero by the third quarter of next year, begins raising its policy rate in March of 2023, and tolerates inflation modestly above 2% after 2023 to affirm its long-run 2% objective is an average, not a ceiling.

## Stimulus becomes a drag on personal income

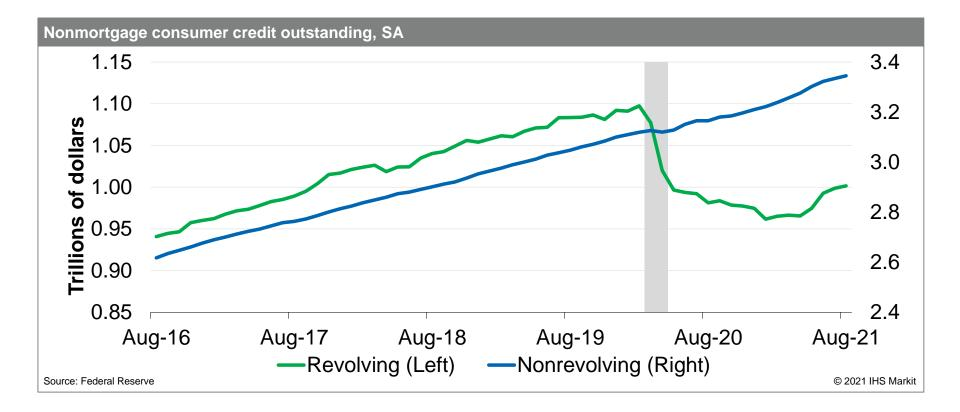


## Wealth and savings are a major support for households

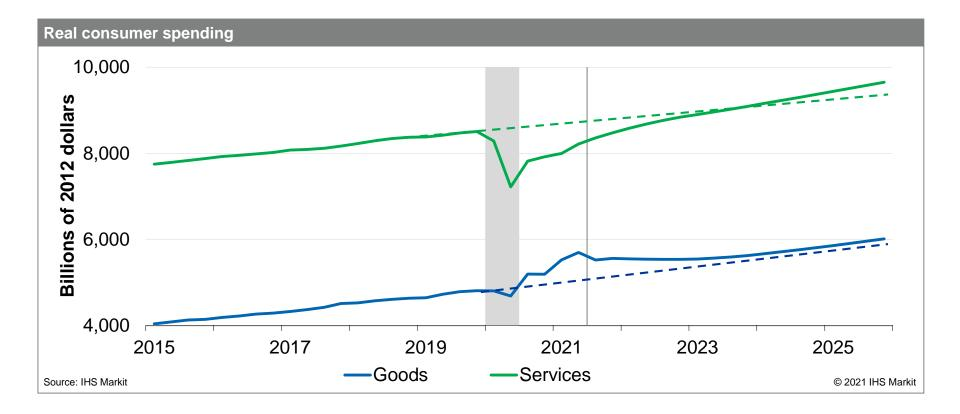
- Big gains in equities and home prices; 24% jump in household net worth *during* the pandemic
- Stimulus checks that were mostly saved
- \$2.3 trillion (roughly) of excess saving
- Could have encouraged early retirement, or temporary withdrawal from the labor force, especially in two-earner households



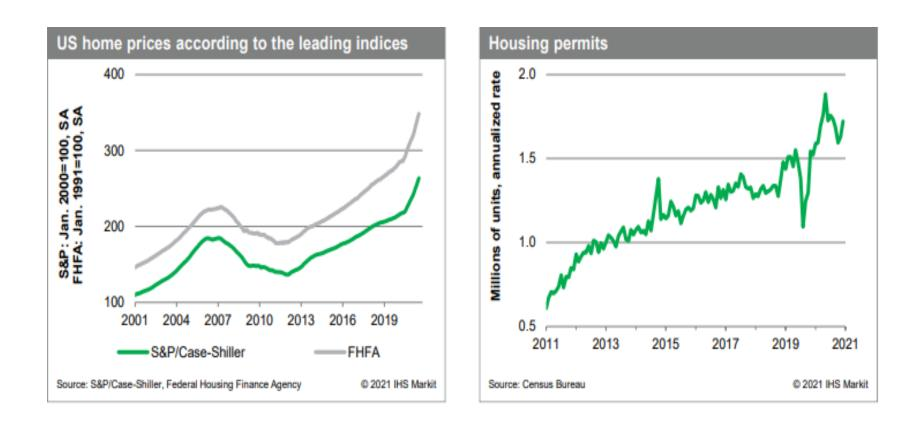
## **Consumer borrowing has plenty of room to grow**



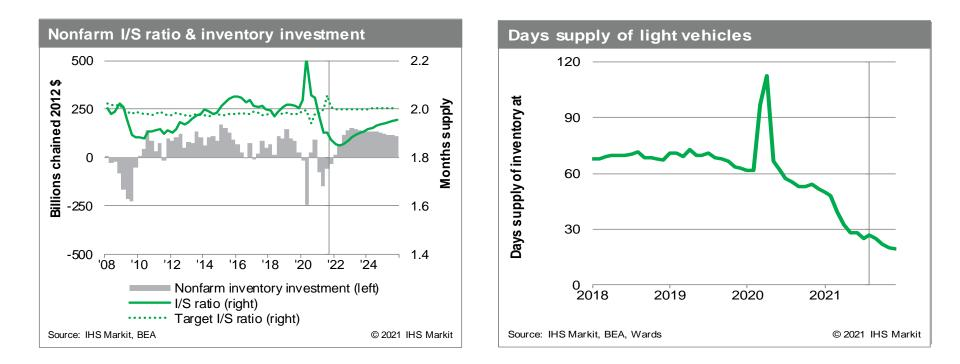
## **Consumer spending will take time to rebalance**



## Housing market coming off the boil



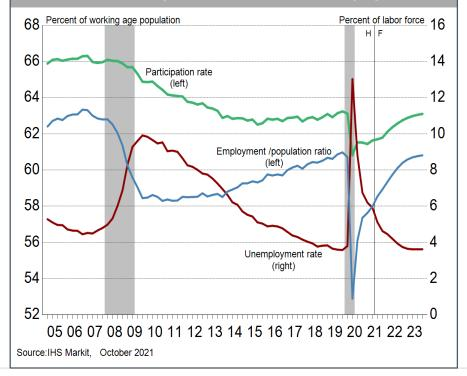
## "Desired" inventory accumulation should be on the rise; is it constrained?



- Inventory sales ratio is at a record low; supply chain constraints playing a role (semi conductors!)
- Demand rebounds in capex, housing construction and consumer goods demand drained inventories
- As supply bottlenecks resolve, inventory re-stocking will be a solid contributor to growth, but when???

## Where is the US labor market now?

- Employment jumped as lock downs ended, but has made only a partial recovery
- Payroll employment is still almost 5 million jobs below the pre-pandemic peak
- Employment ratio is nearly 3 points below the prepandemic peak
- Labor force has barely reversed, remains 3 million below pre-pandemic peak
- Participation rate is only about 61.7% of working age population vs 63.2% in 2019Q4
- Unemployment rate is at 4.8%, but if labor force was at pre-pandemic level it would be about 6.5%
- Yet by some measures, labor markets are tight!!!



#### An uncertain recovery in the labor force and employment

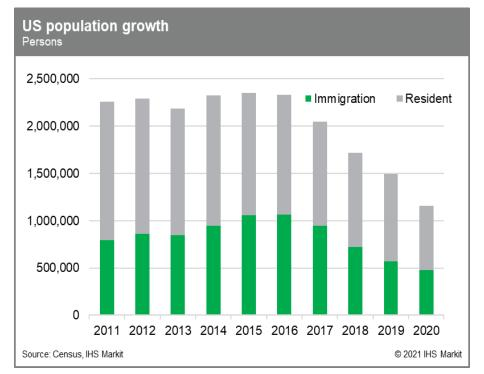
## **Sharply reduced matching efficiency**

- Lots of jobs available and lots of unemployed people not syncing up
- Decline in multiple job holders
- Supply-chain induced shutdowns create geographic mismatch
- Pandemic induced layoffs create skill/industry mismatches
- Financial windfall implies less urgency to take "any job" increases average duration of unemployment...higher unemployment rate, more unfilled jobs
- Notoriety of minimum wage increases discussion of federal minimum, increases in state minimums, and national employers instituting their own minimum – raises worker's reservation wage at the low end of the income distribution
- COVID fear not going back to those jobs employer mitigation efforts?

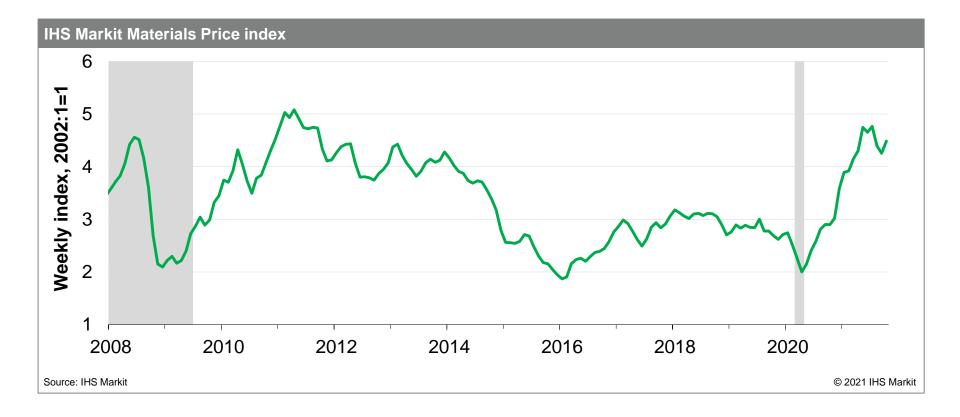
#### Confidential. © 2020 IHS Markit<sup>™</sup>. All Rights Reserved.

# Reduced labor force relative to pre-pandemic level – slower pop growth

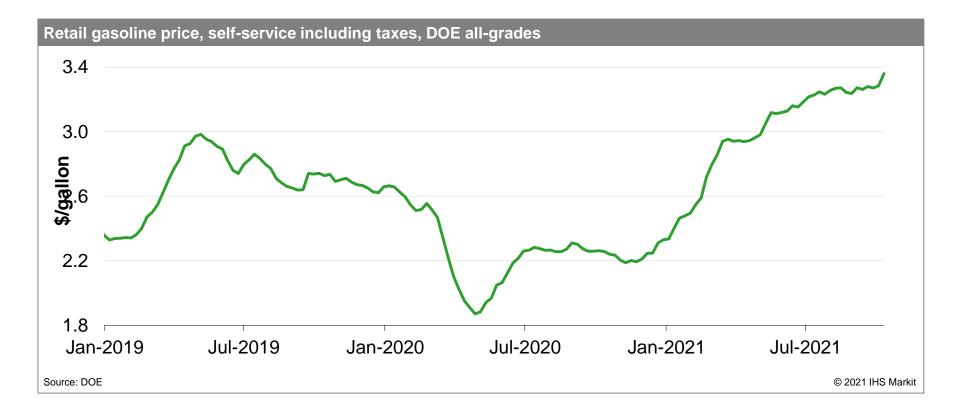
- Immigration started to slow sharply under Trump
- Fell to about half in 2020 compared to 2015-2016
- COVID restrictions will keep it low for a bit
- Refugee resettlement caps also were slashed
- Typically take lower paying jobs
- Weaker flow into the labor market especially for low-end jobs is compounding shortages there



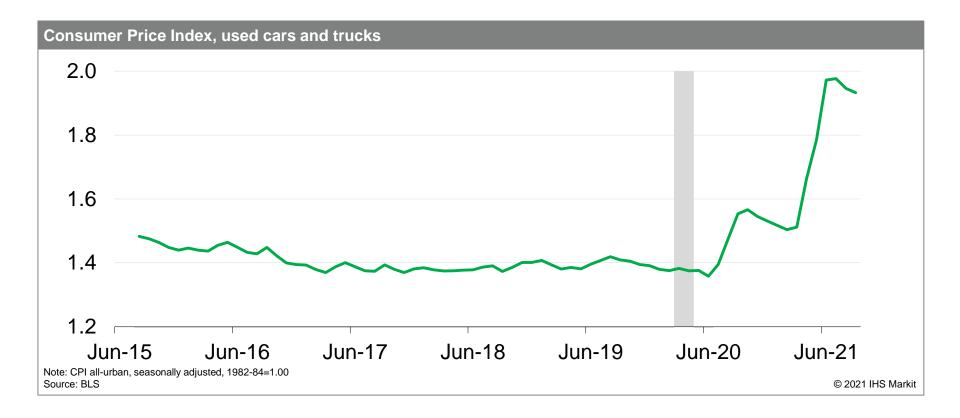
## **Soaring energy prices are driving up the IHS Markit Materials Price Index**



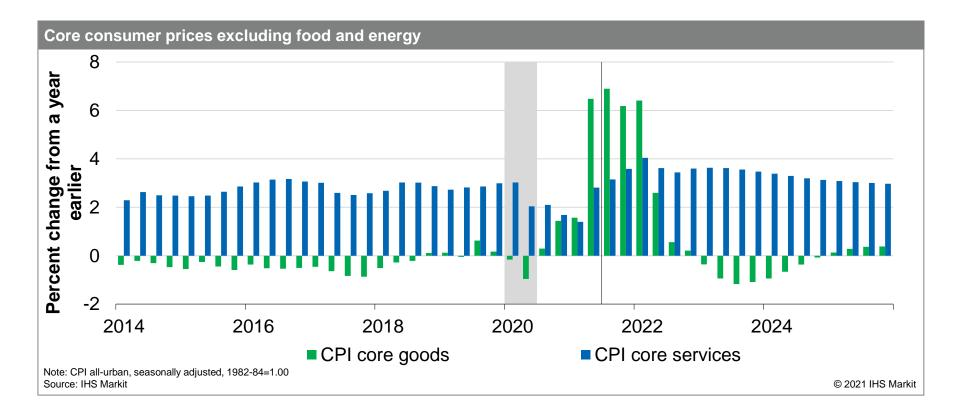
## **Pump prices have surpassed pre-pandemic level**



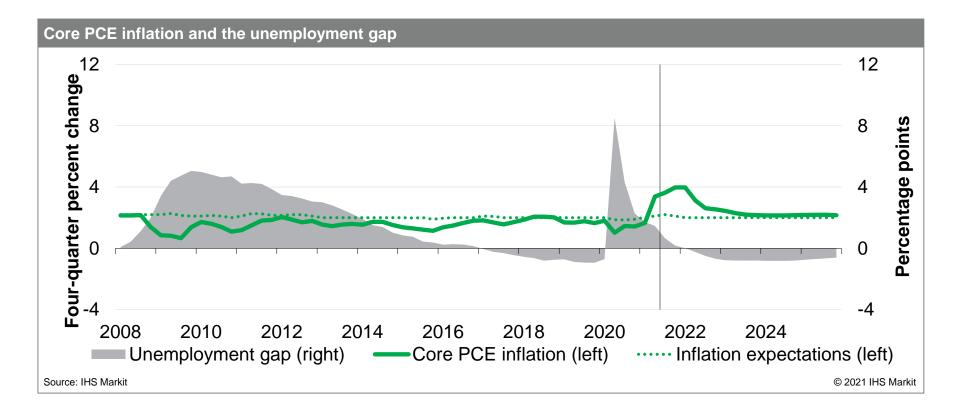
## Red-hot pace of price increases for used cars and trucks cools



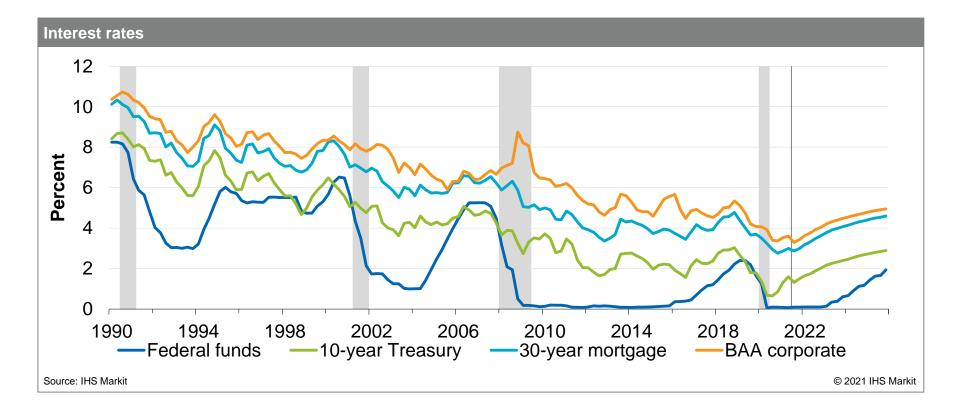
## Goods inflation will ease but services prices are just coming back



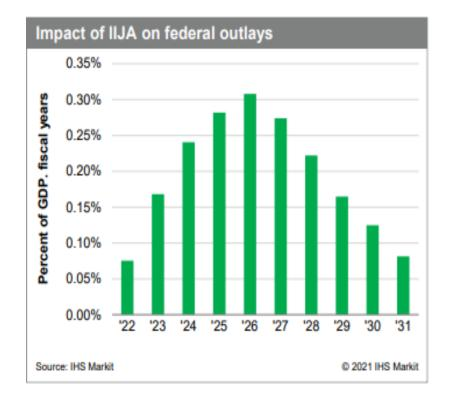
## Core inflation expected to return to about 2% around mid-2023

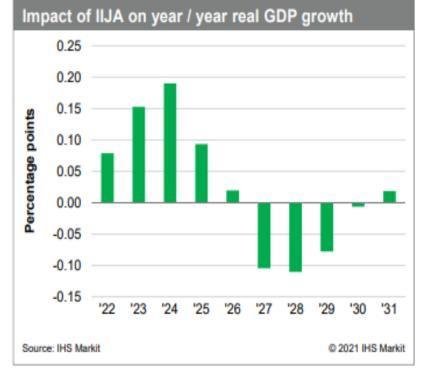


## The Federal Reserve now expected to raise the federal funds rate in 2023; term yields have risen



## IIJA is not a gamechanger in a macro sense





#### IHS Markit Customer Care

CustomerCare @ihsmarkit.com Americas: +1 800 IHS CARE (+1 800 447 2273) Europe, Middle East, and Africa: +44 (0) 1344 328 300 Asia and the Pacific Rim: +604 291 3600

#### Disclaimer

The information contained in this presentation is confidential. Any unauthorized use, disclosure, reproduction, or dissemination, in full or in part, in any media or by any means, without the prior written permission of IHS Markit Ltd. or any of its affiliates ("IHS Markit') is strictly prohibited. IHS Markit owns all IHS Markit logs and trade names contained in this presentation (including other media) are solely those of the individual author(s) at the time of writing and do not necessarily reflect the opinions of IHS Markit. Neither IHS Markit nor the author(s) has any obligation to update this presentation in the event that any content, opinions, statement, estimate, and projections in this presentation (including other media) are solely those of the makes no warranty, expressed or implied, as to the accuracy, completeness, or timeliness of any information in this presentation, and shall not in any way be liable to any recipient for any inaccuracies or omissions. Without limiting the foregoing, IHS Markit shall have no liability whatsoever to any recipient, whether in contract, in tort (including negligence), under warranty, under statute or otherwise, in respect of any loss or dmange suffered by any recipient as a result of or in connection with any information provided, or any course of action determined, by it or any third party, whether or not based on any information provided. The inclusion of a link to an external website by IHS Markit should not be understood to be an endorsement of that website or the site's owners (or their products/services). IHS Markit is not responsible for either the content or output of external website. Copyright © 2020, IHS Markit "M. All rights reserved and all intellectual property rights are realianed by IKS Markit.

